

Julian Curtiss Elementary School

Teacher Survey

Spring 2022

Teacher Composite	School Climate	School Safety
Scores	(Q2-10)	(Q 11-15)
Julian Curtiss	71%	81%

Survey Metrics

Date Metrics Deployment Metrics

Start Date	1-Jun-22	Sent	0
End Date	8-Jul-22	Delivered	0
	1	Bounced	0

Response Metrics

Completed	665
Unique Access Rate	0.00%
Incomplete	0
Incomplete Incl. in Report	0

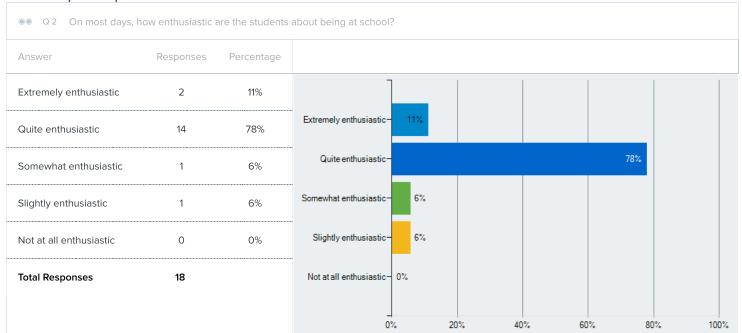
Language AII

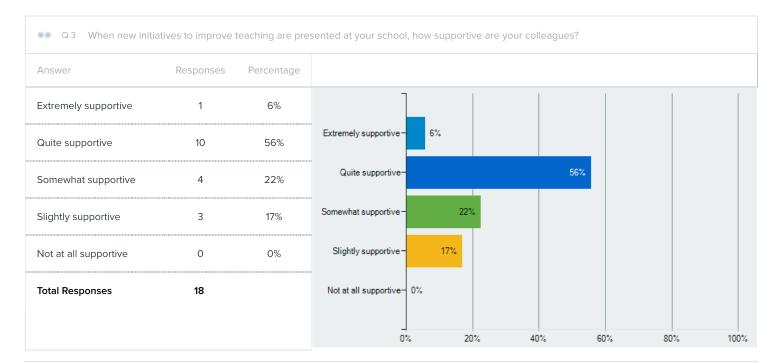
T

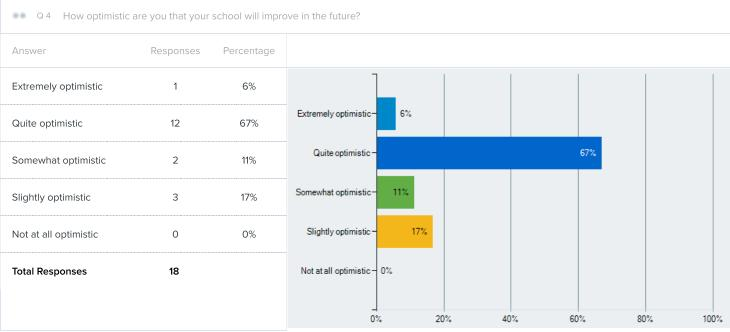
Filtered Responses: (18)

Name	Teacher JC		
Condition(s)	C1: Q1.Primary School Assignment (if you work at multiple buildings, pleas	is one of the following	Julian Curtiss School
Logic	Match All Condition(s)		

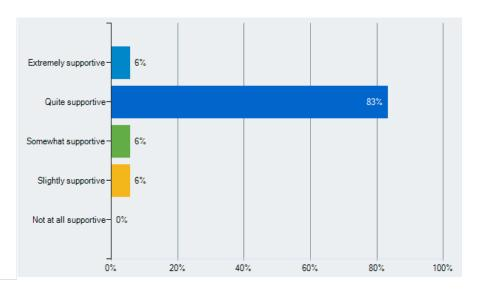
Bar Graph Report

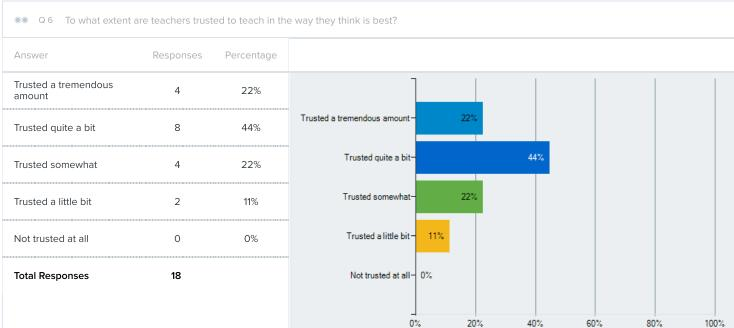


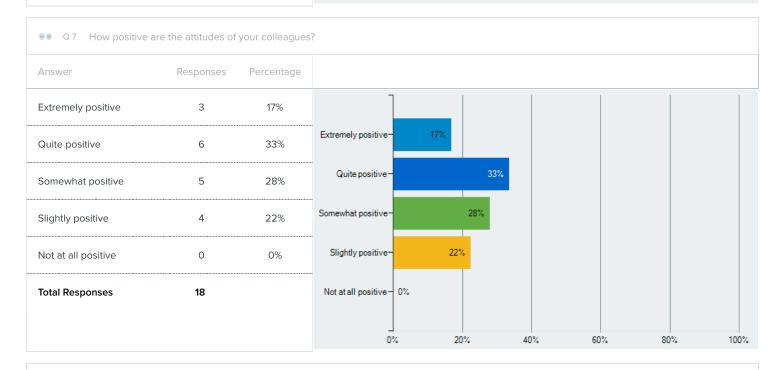


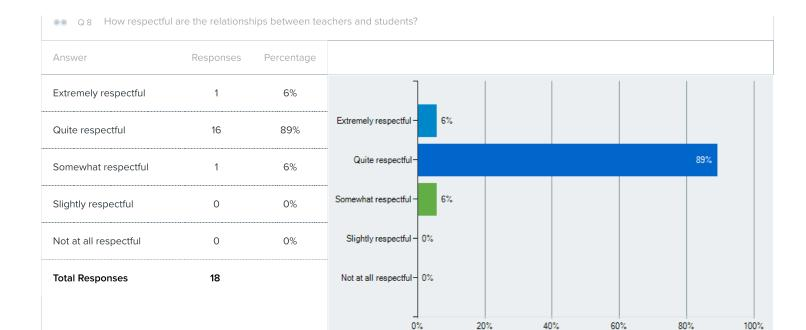


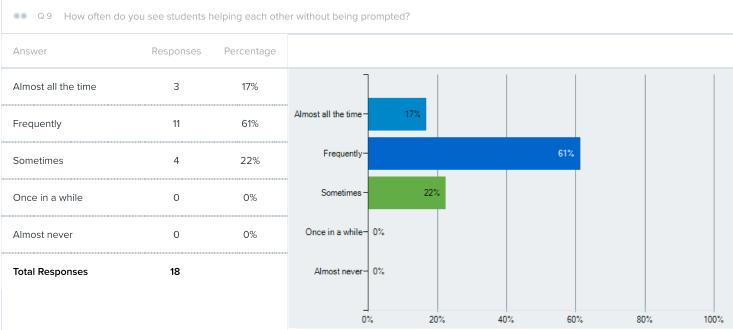
				0%	20%	40%	60%	80%	100%
●● Q5 How supportiv	e are students in t	heir interactions	with each other	?					
Answer	Responses	Percentage							
Extremely supportive	1	6%							
Quite supportive	15	83%							
Somewhat supportive	1	6%							
Slightly supportive	1	6%							
Not at all supportive	0	0%							
Total Responses	18								



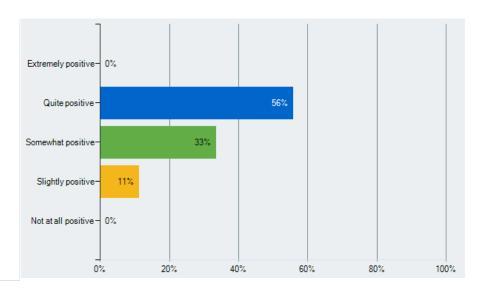




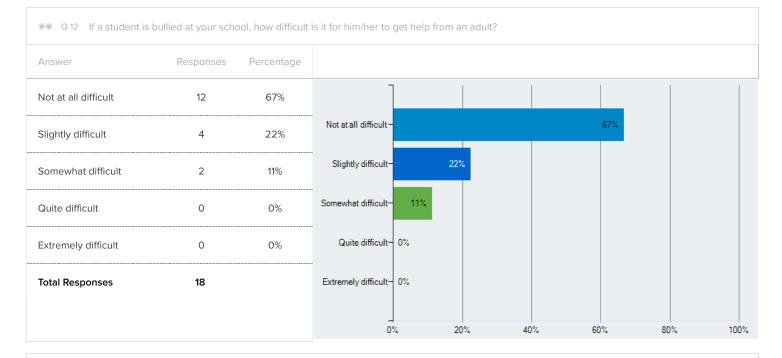




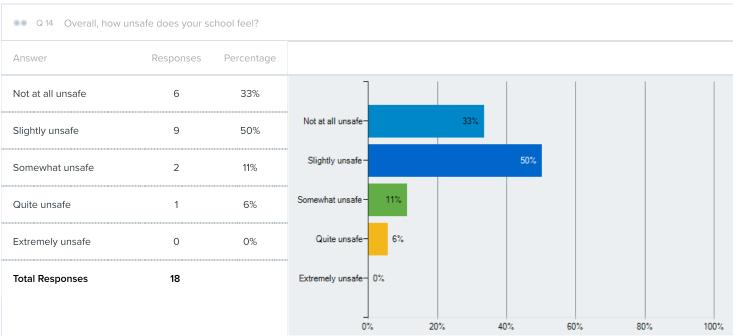
● Q 10 Overall, how p	positive is the worki	ng environment
Answer	Responses	Percentage
Extremely positive	0	0%
Quite positive	10	56%
Somewhat positive	6	33%
Slightly positive	2	11%
Not at all positive	0	0%
Total Responses	18	



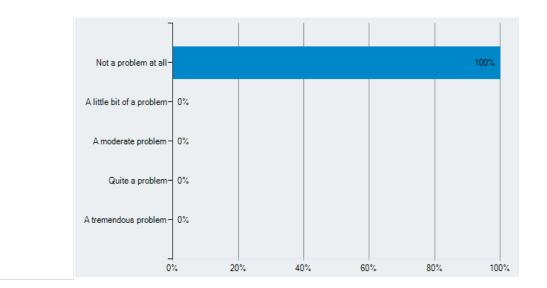








● Q 15 To what extent a	are drugs a probl	em at your schoo
Answer	Responses	Percentage
Not a problem at all	18	100%
A little bit of a problem	0	0%
A moderate problem	0	0%
Quite a problem	0	0%
A tremendous problem	0	0%
Total Responses	18	



The total percentage may exceed 100% due to rounding errors.