

## **Julian Curtiss Elementary School**

Grades 3-5

Spring 2022

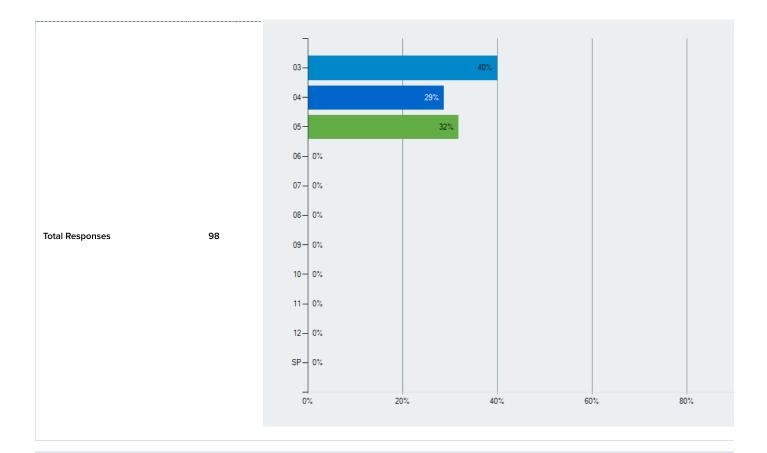
| Student Composite | School Belonging | School Safety | Valuing  |
|-------------------|------------------|---------------|----------|
| Scores            | (Q4-7)           | (Q8-12)       | (Q13-16) |
| Julian Curtiss    | 62%              | 70%           | 62%      |

## Survey Metrics

| Date Metrics             |                        | Deployment Metric               | CS                      |                       |
|--------------------------|------------------------|---------------------------------|-------------------------|-----------------------|
| Start Date:<br>End Date: | 2-Jun-22<br>8-Jul-22   | Invitations Sent:<br>Delivered: | 1,916<br>1,916          |                       |
|                          |                        |                                 |                         |                       |
| Data Sources Sele        | cted                   |                                 |                         |                       |
| Single-Use Survey I      | Passwords              |                                 |                         |                       |
| Report Properties        |                        |                                 |                         |                       |
| Language <b>All</b>      |                        |                                 |                         |                       |
| <b>Filter Details:</b>   | (98)                   |                                 |                         |                       |
| Name                     | JC Student             |                                 |                         |                       |
| Condition(s)             | C1: Q2.School          |                                 | is one of the following | Julian Curtiss School |
| Logic                    | Match All Condition(s) |                                 |                         |                       |

## Advanced Frequency Report

| 🗸 Q 3 Grade |       |     |
|-------------|-------|-----|
| Responses   | Count | %   |
| 03          |       | 40% |
| 04          |       | 29% |
| 05          | 31    | 32% |
| 06          | 0     | 0%  |
| 07          | 0     | 0%  |
| 08          | 0     | 0%  |
| 09          |       | 0%  |
| 10          | 0     | 0%  |
| 11          | 0     | 0%  |
| 12          |       | 0%  |
| SP          | 0     | 0%  |



Q 4 How much support do the adults at your school give you?

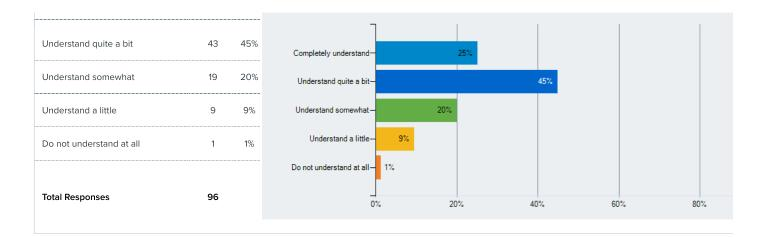
| Responses                      | Count | %   |  |     |     |     |
|--------------------------------|-------|-----|--|-----|-----|-----|
| A tremendous amount of support | 23    | 24% |  |     |     |     |
| Quite a bit of support         | 35    | 36% |  |     |     |     |
| Some support                   | 29    | 30% | A tremendous amount of support—                      | 24% |     |     |
| A little bit of support        | 9     | 9%  | Quite a bit of support—<br>Some support—             | 30% | 36% |     |
| No support at all              | 1     | 1%  | A little bit of support— 9%<br>No support at all— 1% |     |     |     |
| Total Responses                | 97    |     | 0%   | 20% | 40% | 60% |

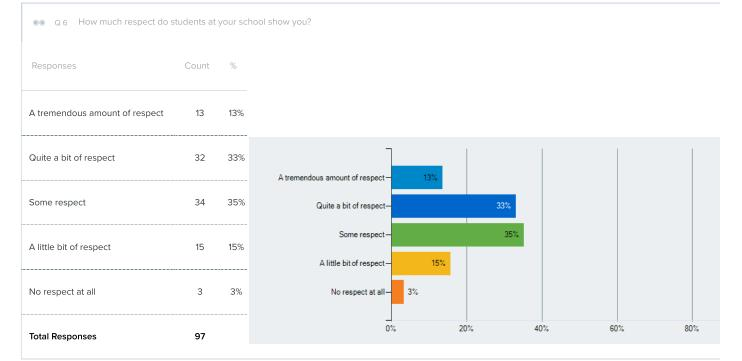
80%

●● Q 5 How well do people at your school understand you as a person?

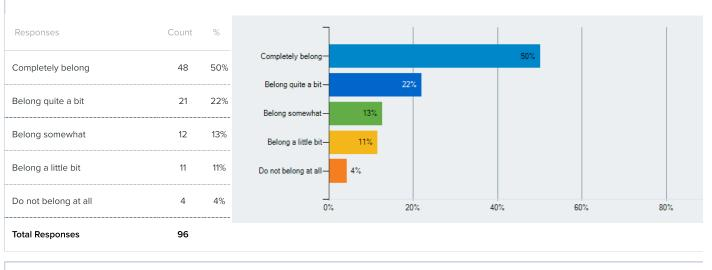
Responses Count %

Completely understand 24 25%





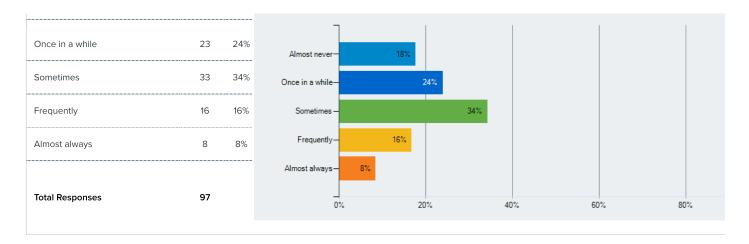
Q 7 Overall, how much do you feel like you belong at your school?



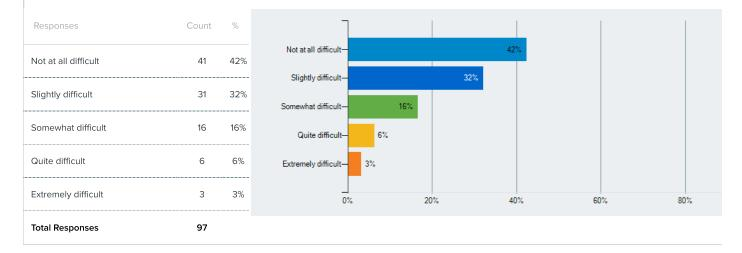
Q 8 How often are people disrespectful to others at your school?

Responses Count %

Almost never 17 18%



●● Q9 If a student is bullied in school, how difficult is it for him/her to get help from an adult?

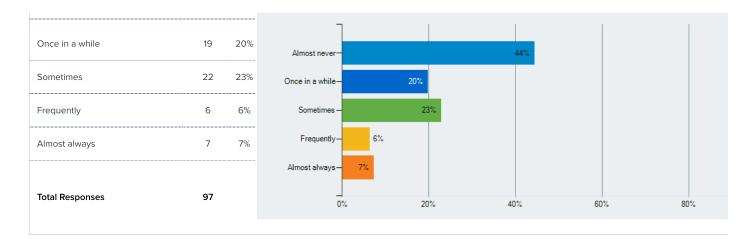


| ●● Q 10 How likely is it that som | neone from | your sc | hool will bully you online?               |     |     |     |     |
|-----------------------------------|------------|---------|---|-----|-----|-----|-----|
| Responses                         | Count      | %       |   |     |     |     |     |
| Not at all likely                 | 63         | 65%     |   |     |     |     |     |
| Slightly likely                   | 17         | 18%     | Not at all likely-                        |     |     | 65% |     |
| Somewhat likely                   | 7          | 7%      | Slightly likely –                         | 18% |     |     |     |
| Quite likely                      | 8          | 8%      | Somewhat likely – 7%<br>Quite likely – 8% |     |     |     |     |
| Extremely likely                  | 2          | 2%      | Extremely likely – 2%                     |     |     |     |     |
| Total Responses                   | 97         |         | 0%  | 20% | 40% | 60% | 80% |

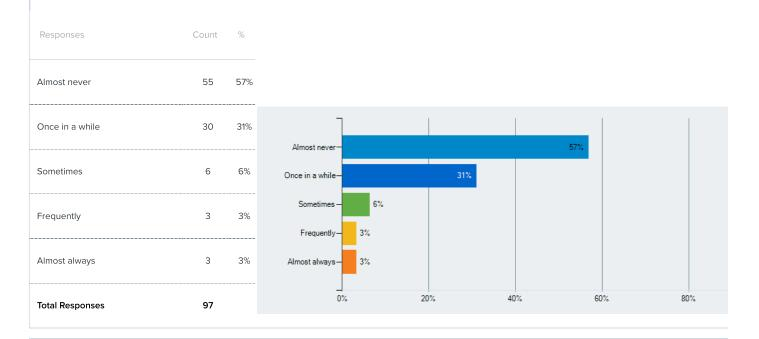
Q 11 How often do you worry about violence at your school?

Responses Count %

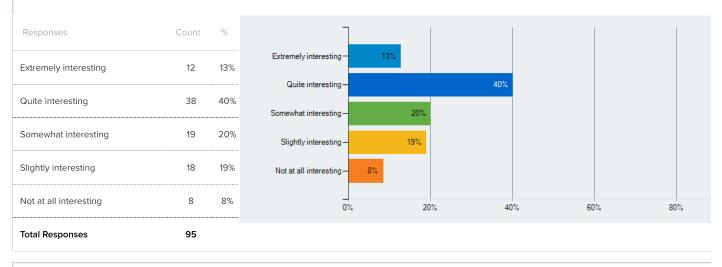
Almost never 43 44%



• Q 12 How often do students get into physical fights at your school?



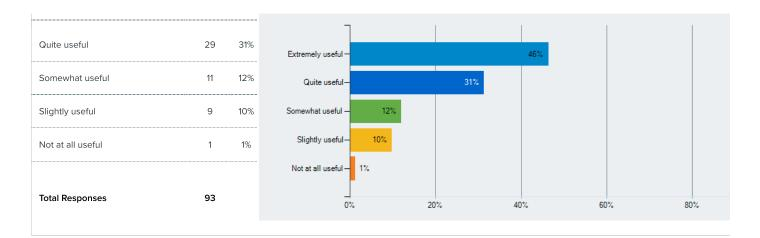
●● Q 13 How interesting do you find the things you learn in your classes?



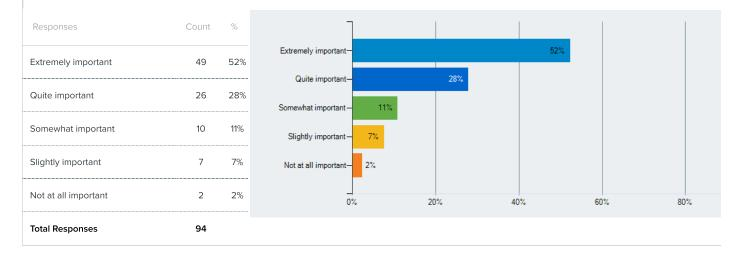
Q 14 How useful do you think school will be to you in the future?

Responses Count %

Extremely useful 43 46%



Q 15 How important is it to you to do well in your classes?



| ®® Q 16 How often do you u | se ideas from : | school in | your daily life?                 |     |     |     |     |
|----------------------------|-----------------|-----------|----------------------------------|-----|-----|-----|-----|
| Responses                  | Count           | %         |                                  |     |     |     |     |
| Almost always              | 6               | 6%        |                                  |     |     |     |     |
| Frequently                 | 31              | 33%       | Almost always –                  | 6%  |     |     |     |
| Sometimes                  | 19              | 20%       | Frequently-                      |     | 33% |     |     |
| Once in a while            | 25              | 26%       | Sometimes –<br>Once in a while – | 20% |     |     |     |
| Almost never               | 14              | 15%       | Almost never—                    | 15% |     |     |     |
| Total Responses            | 95              |           | 0%                               | 20% | 40% | 60% | 80% |

A Q 17 What is one thing that one of your teachers does that you want all of your teachers to do?

Click here to read responses

Percentage values may exceed 100% because of rounding.